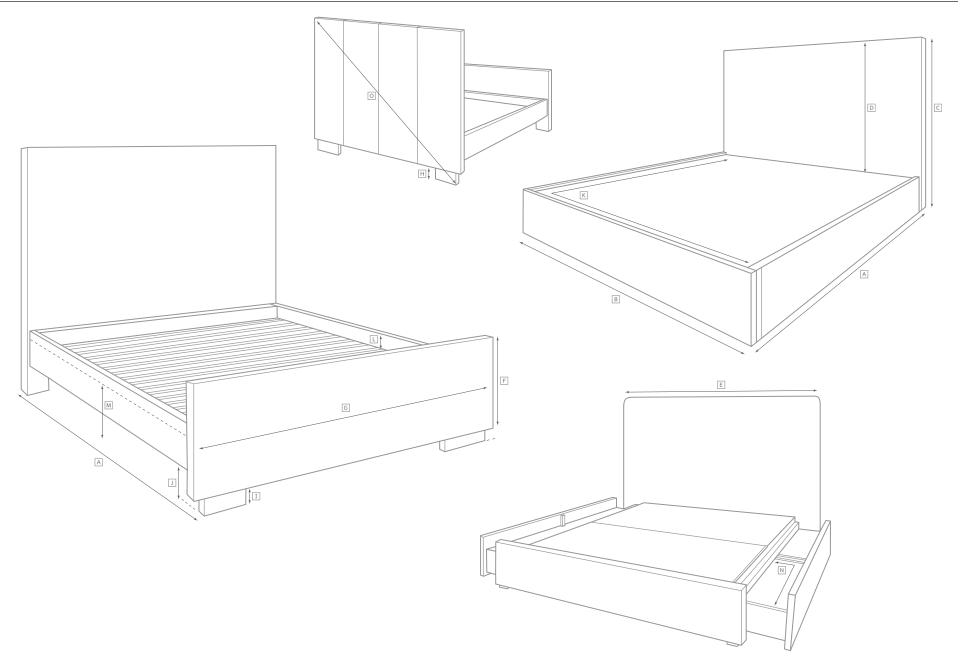
All dimensions are given in inches. See the attached "Dimensions Diagram" sheet for more information on the keys used in this chart.

	DVERALL LENGTH	■ OVERALL WIDTH	O OVERALL HEIGHT	ы неарвоакр неіснт	HEADBOARD WIDTH	HEADBOARD THICKNESS	THE FOOTBOARD HEIGHT	6 FOOTBOARD WIDTH	FOOTBOARD THICKNESS	I CLEARANCE UNDER HEADBOARD	H CLEARANCE UNDER FOOTBOARD	CLEARANCE UNDER SIDE RAILS	INTERIOR MATTRESS SPACE	HEIGHT FROM TOP OF SLATS TO TOP OF SIDE RAIL	Image: CLEARANCE UNDER Image: MATTRESS PLATFORM	NUMBER OF DRAWERS	Z DRAWER INTERIOR SIZE(S)	WEIGHT IN LBS.	DIAGONAL HEIGHT
90"H QUEEN	89	74	90	40	68	-	-	-	-	-	-	-	61x80½	1¾	111/2	0	-	406	146¾
90"H KING	89	90	90	40	84	-	-	-	-	-	-	-	77x80½	1¾	1111/2	0	-	460	155½
90"H CAL KING	93	86	90	40	80¼	-	-	-	-	-	-	-	73x84½	1¾	111/2	0	-	4441/2	155½
102"H QUEEN	89½	74	102	40	79¼	-	-	-	-	-	-	-	77x80½	1¾	1111/2	0	-	457¾	154½
102"H KING	89½	90	102	40	83¼	-	-	-	-	-	-	-	77x80½	1¾	111/2	0	-	545¾	154½
102"H CAL KING	93½	86	102	40	79¼	-	-	-	-	-	-	-	73x84½	13⁄4	111/2	0	-	518¼	163

BED DIMENSIONS DIAGRAM

See the "Dimensions Sheet" for the measurements that correspond with the letters below.

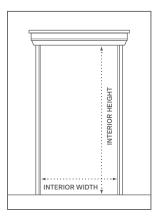


Before purchasing any furniture, it's important to ensure it can fit through all the entryways, elevators and stairways of your home. Follow these steps to ensure efficient delivery and avoid returns.

• Determine the best pathway from outside your home to the room where the new item will be placed.

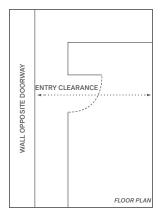
• Make sure all access points are unobstructed and wide enough for the desired item.

• Measure the heights and widths of all entryways, including all stairways and hallways, both inside and outside your home.

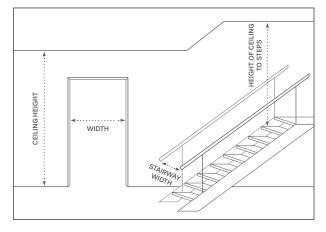


• Measure the interior widths, depths and heights of all elevator doors to be used for delivery.

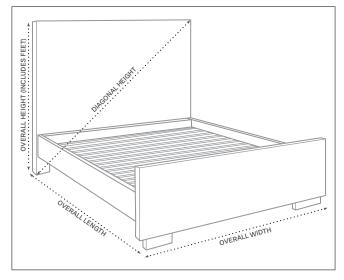
• Measure your entry clearance - the distance from the wall through the doorway to the opposite wall.



• Don't forget any stairways, banisters or low-hanging fixtures.



• Note the length, width and height listed on our website. The measurements we provide reflect overall dimensions and include overhangs, angles and outward curves.



Unlimited Furniture Delivery at a low flat rate based on delivery area. See a store associate or our website for details.

At RH, we take pride in the exceptional quality and craftsmanship of our furniture. Our attention to detail in design, material and construction is unyielding. And so is our commitment to customer satisfaction.

We carefully inspect each furniture item prior to shipment, and also require your inspection and signature upon delivery. Should you discover a defect in your furniture, however, please contact us at 800.762.1005 immediately. Furniture that is refused because it does not fit through an entryway will be refunded in merchandise or store credit only. Visit rh.com for more information on returns.

Please call Customer Service at 800.762.1005 with any questions you may have.