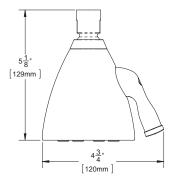
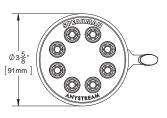
### **SPECIFICATIONS**

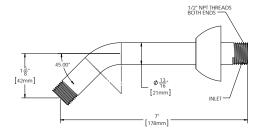
Inlet: 1/2" NPT FEMALE



Supply Inlet: 1/2" NPT MALE Outlet: 1/2" NPT MALE







#### FEATURES AND BENEFITS

- •Solid, non-corrosive, drop-forged brass
- •Extra-thick, high-micron plating ensures a long-lasting finish
- •Contoured spray adjusting side handle for precise control
- •Stream adjustability with 64 spray stream options
- •16" Full body spray pattern
- •Self-cleaning lexan deposit-resisting spray jets
- •Includes showerhead, arm and flange
- •Flow control valve and diverter sold separately
- •Meets plumbing codes ASME/ANSI A112.18.1, CSA International B125, and IAPMO/UPC
- •Low flow showerhead contains patented plungers to produce powerful spray performance and is WaterSense certified (2.0 GPM)

#### CARE AND CLEANING

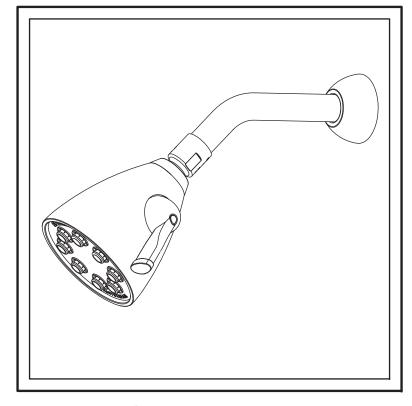
The lustrous finish on your Restoration Hardware Bathware fixture should be treated with care. Improper handling or cleaning can damage the surface of any metal finish. Use a soft cloth to wipe clean. Avoid harsh abrasive cleaner. Water contains lime and other mineral deposits that will be left on the surface after the water has evaporated. You can prevent these deposits from forming by always wiping the fixture dry immediately after use.

### TECHNICAL SUPPORT AND CUSTOMER SERVICE

For technical support in the installation of your Restoration Hardware Bathware fixture, please call 1-800-537-2107 weekdays between the hours of 7:00am and 4:00pm PST. For other questions regarding your order, to order additional components of the Restoration Hardware Bathware Collection, to order replacement parts, or to address warranty issues, please contact Restoration Hardware Customer Service at 1-877-747-4671.



## INSTALLATION INSTRUCTIONS



# **SPEAKMAN**<sup>®</sup>

ICON 8 JET SHOWERHEAD

## MODELS:

2360-006 (POLISHED CHROME FINISH) 2360-0007 (BRUSHED NICKEL FINISH) 2360-0008 (POLISHED NICKEL FINISH) 2360-0022 (OIL RUBBED BRONZE FINISH)

92-2963-R2



# INSTALLATION:

