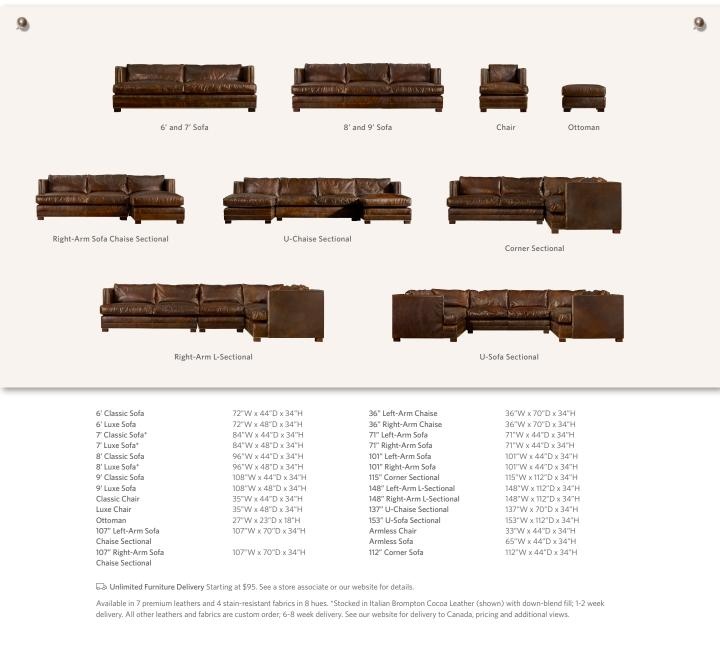
RESTORATION HARDWARE EASTON LEATHER COLLECTION



FEATURES

The redesigned Easton Collection retains the original's modern, sophisticated lines with its signature tailored look and loose cushions, but now features distressed brass nailheads and even more sumptuous comfort.

- Sink-in comfort courtesy of deep seats and spacious proportions
- Built of kiln-dried hardwood
- 8-way hand-tied springs
- Double-doweled frames reinforced with corner blocks
- Brass nailhead trim is distressed and richly antiqued
- Exposed block feet have a brown oak finish
- Box-edged, welted back pillows

- Loose back and seat cushions
- Down-blend fill (feather and down wrapped around a $4 \ensuremath{^{1\!/}_{\!\!2}}\xspace$ -foam core)
- Coordinating back cushions are filled with down and polyfiber

CARE

Aniline-dyed leather will lighten and soften with both use and time and develop a rich, burnished patina. Avoid direct sunlight and heat to prevent premature fading. Dab spills immediately with a soft, clean cloth. Do not use polishes, preservers or leather soaps to clean. Light scratches may be rubbed out by the natural heat of a finger.

SWATCHES

Complimentary swatches available online, in stores or by calling 800.816.0901.

RESTORATION HARDWARE MEASURING FURNITURE FOR DELIVERY

Before purchasing any furniture, it's important to ensure it can fit through all the entryways, elevators and stairways of your home. Follow these steps to ensure efficient delivery and avoid returns.

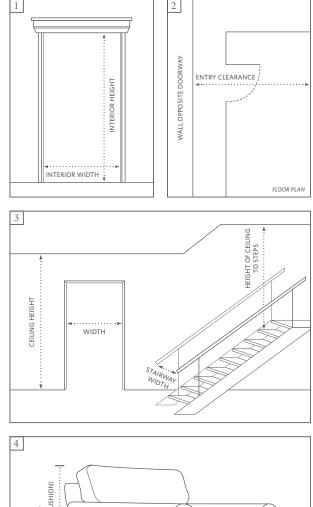
- Determine the best pathway from outside your home to the room where the new item will be placed.
- Make sure all access points are unobstructed and wide enough for the desired item.
- Measure the heights and widths of all entryways, including all stairways and hallways, both inside and outside your home (see 1).
- Measure the interior widths, depths and heights of all elevator doors to be used for delivery.
- Measure your entry clearance the distance from the wall through the doorway to the opposite wall (see 2).
- Factor in all corners, ceiling height, stairways (heights, widths, angles, bannisters), and low hanging fixtures. Also account for any architectural details (see 3).
- Compare your measurements from above to the item's "minimum clearance" measurement online.
- To ensure successful delivery, the item's minimum clearance measurement must not exceed the height or width of any of the entryways (elevators and stairways included) to be used for delivery.
- Note that the furniture measurements we provide reflect overall dimensions, and overhangs, angles and outward curves will be included (see 4).

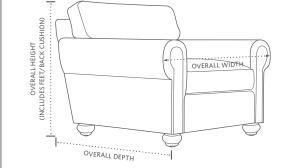
⇒ Unlimited Furniture Delivery starting at \$95. See our website or ask an associate for more details.

At Restoration Hardware, we take pride in the exceptional quality and craftsmanship of our furniture. Our attention to detail in design, material and construction is unyielding. And so is our commitment to customer satisfaction.

We carefully inspect each furniture item prior to shipment, and also require your inspection and signature upon delivery. Should you discover a defect in your furniture, however, please contact us at 800.910.9836 immediately. Furniture that is refused because it does not fit through an entryway will be refunded in merchandise or store credit only. Visit restorationhardware.com for more information on returns.

Please call Customer Service at 800.910.9836 with any questions you may have.

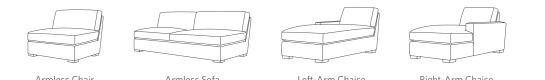




RESTORATION HARDWARE SECTIONALS GUIDE - HOME

SECTIONAL COMPONENTS

Our sectionals are composed of the following pieces: an "armless" chair or sofa; a "left-arm" chaise, sofa or corner sofa; and/or a "right-arm" chaise, sofa or corner sofa. Each component is named by the position of the arm as you face the piece:



Armless Chair

Armless Sofa

Left-Arm Chaise

Right-Arm Chaise



Left-Arm Sofa

Right-Arm Sofa



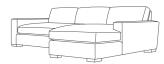
Left-Arm Corner Sofa



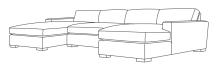
Right-Arm Corner Sofa

SECTIONAL SET CONFIGURATIONS

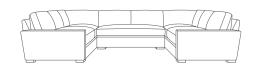
Restoration Hardware Home sectionals are sold as complete sets*. As with individual components (see above), sectionals are named by the position of the arm on the identifying piece, as you face the set:



Right-Arm Sofa Chaise Sectional Consists of (L to R): 1 Left-Arm Sofa and 1 Right-Arm Chaise Left-Arm Sofa Chaise Sectional also available



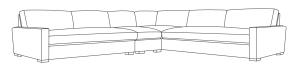
U-Chaise Sectional Consists of (L to R): 1 Left-Arm Chaise, 1 Armless Sofa and 1 Right-Arm Chaise



U-Sofa Sectional Consists of (L to R): 1 Left-Arm Corner Sofa, 1 Armless Sofa and 1 Right-Arm Corner Sofa



Corner Sectional Consists of (L to R): 1 Left-Arm Sofa and 1 Right-Arm Corner Sofa



Right-Arm L-Sectional Consists of (L to R): 1 Left-Arm Sofa, 1 Armless Chair and 1 Right-Arm Corner Sofa Left-Arm L-Sectional also available

* For Restoration Hardware Outdoor & Garden sectionals, please visit restorationhardware.com or contact a store or customer service associate.